
# **TWIN EAGLES COLLECTION**


















THE TWIN EAGLES DIFFERENCE	
Twin Eagles Heritage 5-Part Grilling System	4 6
GRILLS	
C Series Gas Grills Eagle One Gas Grills Wood-Fired Pellet Grills Freestanding Grill Bases Grill Accessories	8 12 16 20 21
COOKING ACCESSORIES	
Teppanyaki Side Burner Combo Power Burner Side Burner	22 23 24 25
ACCESS DOORS AND DRAWERS	
Doors Drawers Warming Drawers Dry Storage	26 27 28 29
BAR ACCESSORIES	
Beverage Centers Cooler / Sink	30 31
OUTDOOR REFRIGERATION	
Refrigerators Ice Maker	32 33
HEATING AND VENTILATION	
Outdoor Heaters Ventilation	34 34
SPECIFICATIONS	
Cutout Dimensions	36





# 5-PART GRILLING SYSTEM

Perfects heat production, deilvery and retention with components designed and engineered exclusively by Twin Eagles.

- Preheats faste
- Reaches higher temperature
- Distributes heat more even!
- Offices complete control
- Uses less gas



### 1. DRAFTING

- Oversized louvered openings allow for significant fresh air intake
- Keeps heat above the burners with accelerated movement to the cooking surface
- Eliminates stress to the burners from heat, #1 cause of burner fatigue




### 2. DIRECT HEAT

- Supplies the intense direct heat needed for searing and grilling
- Even spacing between the briquettes allows direct heat to rise uniformly across the grilling surface
- Preheats your grill faster
- Minimizes gas use



### 3. RADIANT HEAT

- High-grade ceramic briquettes distribute radiant heat evenly
- Channels in the tray allow briquettes to absorb heat quickly and efficiently
- Specially designed shape, distributes heat from the top and sides of each briquettes
- Even distribution of heat across the entire cooking surface



#### 4. ZONE GRILLING

- Dividers between burners create zones to maximize your temperature control
- Control the temperature of each zone independently
- Allows you to grill a variety of foods at different heat intensity simultaneously
- Effectively operate one zone only for small volume grilling



#### **5. HEXAGONAL GRATES**

- Heavy, commercial-style 304 stainless steel grates deliver increased mass which result in better heat retention
- Flat cooking surface allows more food-tograte contact transferring heat quicker
- Ensures evenly grilled food items
- Great grill marks and incredible longevity with a lifetime warranty







## **EXPERIENCE THE DIFFERENCE**

The C Series Gas Grill is available in four sizes (30", 36", 42", 54"). Choose a model that includes an Integrate Rotisserie or Integrated Rotisserie & Infrared Sear Zone. At the core of every C Series Gas Grill is our 5-Part Grilling System (see pg. 6). Engineered to perform and exceed your expectations.

Twin Eagles Grills are designed, engineered, and manufactured in Southern California by a team of skilled engineers, production professionals and master craftsmen.



Model shown: TEBQ42RS

#### **Standard Features**

- All 304 stainless steel, seamless heli-arc welded construction and signature hi-polished accents
- 25,000 BTU burners, constructed of 14 gauge 304 stainless steel with lifetime warranty
- Delivers consistently perfect results courtesy of the performance engineered 5-Part Grilling System
- 3/8 inch electro-polished hexagonal grates
- Illuminated glass control bezels with high to low Indigo blue indicators
- Concealed rotisserie motor provides consistent and uniform rotation of your meat (available without rotis)
- Easy-to-open hood assist system makes it easy to open the hood even when juggling plates of food
- Multi-position warming/cooking rack
- Grilling at night is simplified by the interior lights that illuminate with the motion-activated light switch
- Included smoker box for grilling versatility
- Utilize the optional charcoal tray accessory (TECT) for additional convenience and versatility
- Designed and manufactured in Southern California





**Exclusive Control Illumination**Indigo blue control knob position indicator to allow easy burner monitoring



**Rotisserie Rod Storage**Conveniently stored in the leading edge of drip tray handle. Never lose it again!



High Polished Accents
Stand apart with painstaking detail and residential refinement



**Hot Surface Ignition**Getting started is quick and easy thanks to reliable ignition system



Integrated Rotisserie System
Fully concealed motor with 100lb. turning capacity and multi-position rod



**Handcrafted in the USA**Skilled craftsmen and high volume production capability



# **SELECT YOUR MODEL**









#### C SERIES 30

30 inch outdoor gas grill

TEBQ30G-C TEBQ30R-C (2) Main Burners

(2) Main Burners and Rotisserie

TEBQ30RS-C (1) Main Burners, (1) Sear Burner and Rotisserie

**POWER REQUIREMENTS**  Electrical Supply 120V, 60Hz, 4A **Electrical Service** 15 amp dedicated circuit

**Power Cord Length** 5 feet Receptacle 3 prong grounding plug

GAS REQUIREMENTS Natural Gas or Liquid Propane Gas Supply 3/4" ID line Gas Inlet 1/2" NPT female **Total BTU** 50,000-64,000

CLEARANCE REQUIREMENTS Combustible Requires Insulating Jacket and Minimum 12" all around

Non-Combustible Minimum 2.5" from back, Minimum 6" on sides

CUTOUT **DIMENSIONS**  Opening Width 28.25 inch Opening Height 11.75 inch Opening Depth 24.25 inch

#### C SERIES 36

36 inch outdoor gas grill

TEBQ36G-C TEBQ36R-C

**POWER** 

(3) Main Burners

(3) Main Burners and Rotisserie (2) Main Burners, (1) Sear Burner and Rotisserie

TEBQ36RS-C

Electrical Supply 120V, 60Hz, 4A

**Electrical Service** 15 amp dedicated circuit **Power Cord Length** 5 feet

**Receptacle** 3 prong grounding plug

GAS

**REQUIREMENTS** 

Natural Gas or Liquid Propane REQUIREMENTS Gas Supply 3/4" ID line Gas Inlet 1/2" NPT female **Total BTU** 75,000-89,000

CLEARANCE REQUIREMENTS

**Combustible** Requires Insulating Jacket and Minimum 12" all around

Non-Combustible Minimum 2.5" from back, Minimum 6" on sides

CUTOUT **DIMENSIONS**  Opening Width 34.25 inch Opening Height 11.75 inch Opening Depth 24.25 inch

#### C SERIES 42

42 inch outdoor gas grill

TEBQ42G-C

(3) Main Burners

TEBQ42R-C TEBQ42RS-C (3) Main Burners and Rotisserie

(2) Main Burners, (1) Sear Burner and Rotisserie

**POWER REQUIREMENTS**  Electrical Supply 120V, 60Hz, 4A Electrical Service 15 amp dedicated circuit **Power Cord Length** 5 feet

Receptacle 3 prong grounding plug

GAS REQUIREMENTS Natural Gas or Liquid Propane Gas Supply 3/4" ID line Gas Inlet 1/2" NPT female **Total BTU** 75,000-91,000

**CLEARANCE** REQUIREMENTS

Minimum 12" all around

Opening Height 11.75 inch

Opening Depth 24.25 inch

CUTOUT **DIMENSIONS**  Combustible Requires Insulating Jacket and

Non-Combustible Minimum 2.5" from back, Minimum 6" on sides

Opening Width 40.25 inch

## C SERIES 54

54 inch outdoor gas grill

TEBQ54G-C TEBQ54R-C

(4) Main Burners

(4) Main Burners and Rotisserie TEBQ54RS-C

(3) Main Burners, (1) Sear Burner and Rotisserie

**POWER REQUIREMENTS** 

Electrical Supply 120V, 60Hz, 4A **Electrical Service** 15 amp dedicated circuit

**Power Cord Length** 5 feet

**Receptacle** 3 prong grounding plug

GAS **REQUIREMENTS** 

Natural Gas or Liquid Propane Gas Supply 3/4" ID line Gas Inlet 1/2" NPT female

**Total BTU** 100,000-128,000

**CLEARANCE** REQUIREMENTS

**Combustible** Requires Insulating Jacket and Minimum 12" all around

Non-Combustible Minimum 2.5" from back,

Minimum 6" on sides

CUTOUT **DIMENSIONS** 

Opening Width 52.25 inch Opening Height 11.75 inch Opening Depth 24.25 inch







#### Model Shown: TE1BQ54

Suitable for built-in or free-standing application (base sold separately)

# **UNCOMPROMISING LUXURY**

the ambient and exact control illumination, which provides a clear indication of temperature at the burner surface. Utilize TempTrack™

The Eagle One offers a striking design profile and feature set made LEDs on the face of the grill for quick monitoring of overall grill for the most discerning enthusiasts. Grill with confidence thanks to temperature. Achieve beautiful sear marks with the oversized 1/2 inch chef-grade hexagonal grates and take advantage of the glass enclosed infrared rotisserie burner to expand your cooking capabilities.

# EAGLE ONE GAS GRILLS

### Luxury and performance grilling without compromise

The Eagle One is available in two sizes. Both the 42 inch and 54 inch include a Rotisserie with concealed motor and Infrared Sear Zone. Like our flagship C Series, the Eagle One is built around our 5-Part Grilling System. Staying true to our reputation of meticulous engineering, exceptional design and unparalleled performance. Its striking appearance speaks to the most discerning designers. Bold illumination characteristics allow you to manage and track temperature with accuracy and style. Its engineered performance solidifies its position as the exotic sports car of grills - being the envy of your neighbors.





### Eagle One 42

42 inch outdoor gas grill

42 Inch outdoor gas	
TE1BQ42RS	(2) Main Burners, (1) Sear Burner and Rotisserie
POWER	Electrical Supply 120V, 60Hz, 4.4A
REQUIREMENTS	Electrical Service 15 amp dedicated circuit
	Power Cord Length 5 feet
	Receptacle 3 prong grounding plug
GAS	Natural Gas or Liquid Propane
REQUIREMENTS	Gas Supply 3/4" ID line
	Gas Inlet 1/2" NPT female
	<b>Total BTU</b> 75,000-99,000
CLEARANCE	Combustible Requires Insulating Jacket and
REQUIREMENTS	Minimum 12" all around
	Non-Combustible Minimum 4.5" from back,
	Minimum 6" on sides
CUTOUT	Opening Width 40.25 inch Opening Height 11.75 inch

#### Eagle One 54

54 inch outdoor gas grill

TE1BQ54RS	(3) Main Burners, (1) Sear Burner and Rotisserie
POWER	Electrical Supply 120V, 60Hz, 4.4A
REQUIREMENTS	Electrical Service 15 amp dedicated circuit Power Cord Length 5 feet
	Receptacle 3 prong grounding plug
GAS	Natural Gas or Liquid Propane
REQUIREMENTS	Gas Supply 3/4" ID line
	Gas Inlet 1/2" NPT female
	<b>Total BTU</b> 100,000-136,000
CLEARANCE	Combustible Requires Insulating Jacket and
REQUIREMENTS	Minimum 12" all around
	Non-Combustible Minimum 4.5" from back,
	Minimum 6" on sides
ситоит	Opening Width 52.25 inch
DIMENSIONS	Opening Height 11.75 inch
J	Opening Depth 24.25 inch

#### **Standard Features**

- Includes all C Series premium features and the meticulously engineered 5-Part Grilling System + a suite of Super-Premium luxury amenities
- All 304 stainless steel, seamless heli-arc welded construction and signature hi-polished accents
- 25,000 BTU burners, constructed of 14 gauge 304 stainless steel with lifetime warranty
- Oversized 1/2 inch chef-grade electro-polished hexagonal grates cook food more evenly
- Elevated control panel illumination for easy monitoring of temperature while you entertain
- Beautiful black glass encased infrared rotisserie's burner(s) disperses heat in wide range, great for large roast or poultry on the rotisserie
- 2-position warming & cooking rack for indirect heating or keeping finished items warm
- Large capacity smoker box for grilling versatility
- Utilize the optional charcoal tray accessory (TECT) for additional convenience and versatility
- Fully insulated control panel protects the electronic controls and remains cool to the touch
- Designed and manufactured in Southern California





**Exact Control**Indigo blue control knob position indicator



Integrated Rotisserie System
Fully concealed motor with 100lb. capacity



Ambient Illumination
Continuous control panel illumination



**Black Glass Infrared Rotisserie Burner**Glass disperses heat evenly and efficiently



**TempTrack™**Graduated LED temperature display



Chef Grade 1/2" Hexagonal Grates
For heat retention and food surface contact



....

Name of the



# **VERSATILITY AND CONVENIENCE**

Getting started on your grill is easier than ever. Simply use the touchscreen control or convenient downloadable app, which allows

weatherproof touchscreen to set the temperature between 140°F control of the grill via WiFi. The included vaporizer plate, sear plate, to 725°F, or choose from one of several preprogrammed settings. and charcoal tray allow for incredible versatility to suit your preferred Get real-time updates from onboard temperature probes using the cooking method. Available with or without rotisserie.

# PELLET GRILLS

#### Incredible versatility at the push of a button

The Wood-Fired Pellet Grill combines the ultimate in performance and convenience, setting the standard for luxury pellet grills. Accurate and versatile temperatures from 140° to 725°. Bake, Grill, Sear & Rotisserie Cooking features deliver amazing results at the push of a button. Large, sleek, weather proof touch screen control allows you to manually set temperatures or choose one of several preprogrammed food items with multiple levels of doneness - Select and cook.





#### **Pellet Grill 36G**

36 inch wood-fired pellet grill

TEPG36G	Standard Model
POWER REQUIREMENTS	Electrical Supply 120V, 60Hz, 4.3A Electrical Service 15 amp dedicated circuit Power Cord Length 5 feet Receptacle 3 prong grounding plug
CLEARANCE REQUIREMENTS	Combustible Requires Insulating Jacket and Minimum 12" all around Non-Combustible Minimum 3.25" from back, Minimum 6" on sides
CUTOUT DIMENSIONS	Opening Width 34.25 inch Opening Height 16.75 inch Opening Depth 24.25 inch

#### **Pellet Grill 36R**

36 inch wood-fired pellet grill and rotisserie

TEPG36R	Rotisserie Model
POWER REQUIREMENTS	Electrical Supply 120V, 60Hz, 5.04A Electrical Service 15 amp dedicated circuit Power Cord Length 5 feet Receptacle 3 prong grounding plug
CLEARANCE REQUIREMENTS	Combustible Requires Insulating Jacket and Minimum 12" all around Non-Combustible Minimum 3.25" from back, Minimum 6" on sides
CUTOUT DIMENSIONS	Opening Width 34.25 inch Opening Height 16.75 inch Opening Depth 24.25 inch

#### **Standard Features**

- Incredible temperature range from 140° to 725°
- All 304 stainless steel, seamless heli-arc welded construction and signature hi-polished accents
- Weather-proof touchscreen control panel with several preprogrammed recipes and easy manual temperature settings
- WiFi enabled with intuitive companion phone application available for iPhone or Android
- Maximum heat retention via double walled hood and braided 304 stainless steel insulating gasket
- Concealed heavy-duty rotisserie system with fully integrated 100lb turning capacity via unique chain-driven design
- 3-Tiered cooking racks (racks included)
- Internal halogen lights for nighttime cooking
- Variable speed fan
- Heavy duty 120V auger motor
- Removable burn pot for easy cleaning and maintenance
- Companion Pellet Storage Drawer available (TESD361-B)
- Designed and manufactured in Southern California





**Extra-thick vaporizer plate** 

16 gauge stainless



Front loading pellet hopper

Easy access to load pellets (13lb capacity)



**Charcoal tray insert (included accessory)** 

Suitable for charcoal or lump wood



**Dual trays for ash collection** 

Easy clean up and storage



Sear plate insert (included accessory)

Grill with radiant and direct heat



Three temperature probes

Monitor temperature on multiple food items



# FREESTANDING GRILL BASES



**30 Inch Grill Base**Suitable for 30 in Grill or Teppanyaki, Side Burner Combo



42 Inch Grill Base (shown with C Series)



42 Inch Grill Base (shown with Eagle One)

Freestanding gas grill base with storage drawers



**36 Inch Grill Base**Freestanding gas grill base with storage drawers



**54 Inch Grill Base**Freestanding gas grill base with storage drawers



**Pellet Grill Base**Freestanding gas grill base with storage drawers

# **GRILL ACCESSORIES**



Power Burner Griddle

18 inch large griddle plate for power burner



Freestanding Grill Vinyl Cover
Heavy duty outdoor grill protection



**Insulation Jacket**For combustible installations



Gas Grill Griddle
12 inch griddle plate for gas grills



**Built-In Grill Vinyl Cover** Heavy duty outdoor grill protection



**Charcoal Tray**Suitable for charcoal or lump wood

# **COOKING ACCESSORIES**

#### THERMASTATICALLY CONTROLLED FOR PREDICTABLE RESULTS






## Teppanyaki

30 inch flat top gas griddle

- Stainless steel, solid 8mm thick surface
- Two independent thermostatically-controlled gas burners
- Total of 40,000 BTUs
- Heat on indicator lights
- Hot surface ignition with safety gas valve
- Stainless steel cover
- Exclusive Control Illumination

GENERAL	Model TETG30-C
POWER	Electrical Supply 120V, 60Hz, 900W, 8A
REQUIREMENTS	Electrical Service 15 amp dedicated circuit
	Power Cord Length 5 feet
	Receptacle 3 prong grounding plug
GAS	Natural Gas or Liquid Propane
REQUIREMENTS	Gas Supply 3/4" ID line
	Gas Inlet 1/2" NPT female
	<b>Total BTU</b> 40,000
CLEARANCE	Combustible Requires Insulating Jacket and
REQUIREMENTS	Minimum 12" all around
	Non-Combustible Minimum 12" all around
ситоит	Width 28.50 inch
DIMENSIONS	Height 11.50 inch
J	Depth 24.25 inch





#### **Side Burner Combo**

30 inch gas griddle and double burner combo

- 20,000 BTU stainless steel griddle burner
- Griddle thermostat control with heat on indicator light
- Side burner includes two 17,500 BTU dual-ring sealed burners
- Stainless steel covers for both sides; griddle and burnersExclusive control illumination

GENERAL	Model TEBC30-C
POWER	Electrical Supply 120V, 60Hz, 450W, 4A
REQUIREMENTS	Electrical Service 15 amp dedicated circuit
	Power Cord Length 5 feet
	Receptacle 3 prong grounding plug
GAS	Natural Gas or Liquid Propane
REQUIREMENTS	Gas Supply 3/4" ID line
	Gas Inlet 1/2" NPT female
	<b>Total BTU</b> 55,000
CLEARANCE	Combustible Requires Insulating Jacket and
REQUIREMENTS	Minimum 12" all around
	Non-Combustible Minimum 12" all around
СИТОИТ	<b>Width</b> 28.50 inch
DIMENSIONS	Height 11.50 inch
DIMENSIONS	Depth 24.25 inch

# **COOKING ACCESSORIES**

### HIGH PERFORMANCE OUTDOOR BURNERS





#### **Power Burner**

24 inch commerical grade burner

- Powerful 70,000 BTU burner with low simmer
- Reversible grate for large stockpots & commercial woks
- Oversized cast brass 2-ring burner
- Reliable hot surface ignition
- Stainless steel cover included
- Exclusive Control Illumination
- Griddle plate accessory available (Model TEGP18-PB)

GENERAL	Model TEPB24HG-C
POWER	Electrical Supply 120V, 60 Hz, 2.2A
REQUIREMENTS	Electrical Service 15 amp dedicated circuit
	Power Cord Length 5 feet
	<b>Receptacle</b> 3 prong grounding plug
GAS	Natural Gas or Liquid Propane
REQUIREMENTS	Gas Supply 3/4" ID line
	Gas Inlet 1/2" NPT female
	<b>Total BTU</b> 70,000
CLEARANCE	Combustible Requires Insulating Jacket and
REQUIREMENTS	Minimum 12" all around
	Non-Combustible Minimum 12" all around
ситоит	<b>Width</b> 22.00 inch
DIMENSIONS	Height 11.50 inch
DIMENSIONS	<b>Depth</b> 20.50 inch





#### **Side Burner**

13 inch Double Burner

- Two 17,500 BTU dual ring burners
- One-piece stainless steel "S" grate
- Built-in wind guard
- Stainless steel cover included
- Exclusive control illumination

GENERAL	Model TESB132-C
POWER REQUIREMENTS	Electrical Supply 120V, 60 Hz, 2.2A Electrical Service 15 amp dedicated circuit Power Cord Length 5 feet Receptacle 3 prong grounding plug
GAS REQUIREMENTS	Natural Gas or Liquid Propane Gas Supply 3/4" ID line Gas Inlet 1/2" NPT female Total BTU 35,000
CLEARANCE REQUIREMENTS	Combustible/Non-Combustible Minimum 12" all around
CUTOUT	Width 11.50 inch Height 9.75 inch Depth 24.25 inch

## **ACCESS DOORS AND DRAWERS**

#### **Single Access Door**

Available in 18 or 24 inch

Keep your outdoor kitchen stocked with all of the necessary supplies. The soft-close single access door allows for versatile storage options, whether you need space to store your LP gas tank or utility storage to keep seasonings on hand. The entire stainless steel unit features a flush handle design and polished accents. With everything in one place, you'll be ready to cook outside from dawn to dusk.

- · Soft closing feature avoids sudden slams
- 3 way adjustable concealed door hinges
- Flush handle design with high polished accents
- Available with left or right hinge
- 304 Stainless Steel construction



Available in 30, 36, 42 inch

Soft-close double access doors allow for space to store your LP gas tank or need access to plumbing. The entire stainless steel unit features a flush handle design and polished accents. With everything in one place, you'll be ready to cook outside from dawn to dusk.

- Soft-closing, three-way adjustable concealed door hinges
- Double-walled doors
- One-piece mounting frame for precision alignment
- Flush handle design with high-polished accents
- 304 Stainless Steel construction



#### **Door and Drawer Combo**

Available in 30, 36, 42 Inch Double Drawer

The soft-close access door reveals a roomy storage space. Two self-latching storage drawers have a large capacity for cooking supplies. The entire stainless steel unit features a flush handle design and polished accents.

- Soft-closing, three-way adjustable hinges
- Double-walled doors
- One-piece mounting frame
- High-polished accents
- Self latching, and 100 lbs. capacity, full extension drawer slides
- Extra deep drawers for oversized utensils
- 304 Stainless Steel construction



### **Storage Drawers**

Available in 13 or 19 inch Double Drawer

Stay organized with our Storage Drawers. Available in 13 or 19 inch configurations, with two drawers. A shallow and deep drawer provide flexible options for items large and small. Self-latching with full extension slides, you'll have quick access to your cooking supplies and convenient storage when they're not in use.

- · Self latching, 100 lbs. capacity, full extension slides
- Extra deep drawers for oversized utensils
- Superior welding and finish
- One-piece front frame for precision alignment
- Flush handle design with high-polished accents
- 304 Stainless Steel construction



18 inch double or single trash drawer

The 18 inch trash drawer holds one or two larger capacity trash containers and has a full pullout drawer for easy access. Use one of the included containers for waste and the other for recycling.

- Holds larger capacity trash container (container included)
- Full pullout drawer for easy access (100 lbs. capacity)
- Flush handle design with high-polished accents
- 304 Stainless Steel construction



#### **Single Storage Drawer**

Available in 24, 30, 36 inch

Single drawer to keep all of your cooking equipment. Self-latching with full extension slides, you'll have quick access to your cooking supplies and convenient storage when they're not in use.

- Pair the 24 inch model with a power burner to store the optional griddle plate accessory or oversized utensils.
- 36 inch model is the ideal companion to the built-in pellet grill
- Self latching, 100 lbs. capacity, full extension slides
- One-piece front frame for precision alignment
- Flush handle design with high-polished accents
- 304 Stainless Steel construction





# WARMING DRAWERS





#### **Warming Drawer + Storage**

42 inch temperature controlled drawer

- Four (4) steam pans designed for steam or dry warming
- Discrete thermostat control
- Heat ranges from 60° to 220° F (15° to 104° C)
- Approved for indoor and outdoor use
- Red indicator light when drawer in active

GENERAL	Model TEWD42C-C
POWER REQUIREMENTS	Electrical Supply 120V, 60 Hz, 450W, 4A Electrical Service 15 amp dedicated circuit Power Cord Length 5 feet
CUTOUT DIMENSIONS	Width 40.25 inch Height 19.375 inch

### **Warming Drawer**

30 inch temperature controlled drawer

- Four (4) steam pans designed for steam or dry warming
- Discrete thermostat control
- Heat ranges from 60° to 220° F (15° to 104° C)
- Approved for indoor and outdoor use
- Red indicator light when drawer in active

GENERAL	Model TEWD30-C
POWER REQUIREMENTS	Electrical Supply 120V, 60 Hz, 450W, 4A Electrical Service 15 amp dedicated circuit Power Cord Length 5 feet
CUTOUT DIMENSIONS	Width 28.50 inch Height 11.50 inch

# **DRY STORAGE**



### 36 Inch Dry Storage

Sealed pantry

- Perfect companion to the 36", 42" or 54" built-in grill
- 3 full extension drawers behind left-hand door
- Large open storage compartment behind right-hand door
- Overall dimensions: 36" W x 20.75" H

GENERAL	Model TEDS36-B
CUTOUT	Width 34.25 inch
DIMENSIONS	Height 19.00 inch




### 36 Inch Tall Dry Storage

Sealed pantry

- 36-inch tall cabinet sits just below counter height
- 4 full extension drawers behind left-hand door
- 1 fixed shelf and 2 full extension drawers behind right-hand door
- Overall dimensions: 36" W x 34" H

GENERAL	Model TEDS36T-B
CUTOUT	Width 34.25 inch
DIMENSIONS	Height 32.25 inch





# **BAR ACCESSORIES**





### **Beverage Center**

18 inch outdoor bar

- Three seperate cooling compartments
- Built in stainless steel bottle opener and towel ring
- 40 pound ice capacity
- Stainless steel sliding ice bin cover included

GENERAL	Model TEOB18-B
CUTOUT DIMENSIONS	Width 17.50 inch Height 9.75 inch Depth 24.25 inch

## **Beverage Center**

30 inch outdoor bar

- Built in stainless sink
- Three seperate cooling compartments
- Built in stainless steel bottle opener and towel ring
- 40 pound ice capacity
- Stainless steel sliding ice bin cover included

GENERAL	Model TEOB30-B
CUTOUT DIMENSIONS	Width 28.50 inch Height 9.75 inch Depth 24.25 inch




### **Drop-In Cooler**

24 inch beverage center, 25 lb capacity

- Accommodates up to 60 bottles and 25lbs of ice
- Removable/sliding condiment tray
- Removable lid with heavy-duty hinges
- Brass drain with plug

GENERAL	Model TEOC24D-B	
CUTOUT DIMENSIONS	Width 22.75 inch Height 10.00 inch + drain Depth 22.75 inch	



### **Outdoor Sink**

24 inch stainless steel sink

- 9.5 inch depth from rim to base
- Integrated soap dispenser
- 3.5 inch stainless steel basket drain
- Cold (TEFC-KIT) or Hot/Cold (TEFHC-KIT) faucet sold separately
- Includes stainless steel cover

GENERAL	Model TEOS24-B
CUTOUT DIMENSIONS	Width 22.75 inch Height 9.75 inch + drain Depth 21.75 inch



# **OUTDOOR REFRIGERATION**





### **Outdoor Refrigerator**

24 inch stainless steel with solid door

- Energy star certified
- 5.3 cubic feet of storage
- Zero-clearance hinging allows for either left or right hinged position
- Height adjustable, stainless-steel internal shelving Easy touch control panel and readout provides digital accuracy
- Door lock for added security

ELECTRICAL	Input Voltage 120V, 60Hz, 4A Rated Input Power 110 W Cord Length 6 feet Energy Star Certified Yes
REFRIGERATION	Ambient Temperature 50 °F to 100 °F Operational Temperature 34 °F to 72 °F Propellant Cyclopentane Refrigerant R600a
OVERALL DIMENSIONS	Width - in. 23.6" Height - in. (mm) 34"- 35" Depth - in. 25.4"
CUTOUT DIMENSIONS	Opening Width 24.25" Opening Height 34.25" - 35.25" Opening Depth 26"

## **Refrigerated Drawers**

24 inch stainless steel refrigerated drawers

- Energy star certified
- 5.3 cubic feet of storage
- Extra smooth drawer slides allow full access to maximize storage capacity
- Internal storage racks for sorting chilled items
- Easy touch control panel and readout provides digital accuracy

ELECTRICAL	Input Voltage 120V, 60Hz, 4A Rated Input Power 110 W Cord Length 6 feet Energy Star Certified Yes
REFRIGERATION	Ambient Temperature 50 °F to 100 °F
	<b>Operational Temperature</b> 34 °F to 72 °F
	Propellant Cyclopentane
	Refrigerant R600a
OVERALL	Width - in. 23.6"
DIMENSIONS	Height - in. (mm) 34"- 35"
	<b>Depth - in.</b> 25.4"
ситоит	Opening Width 24.25"
DIMENSIONS	Opening Height 34.25" - 35.25"
22	Opening Depth 26"




#### Ice Maker

15 inch stainless steel clear ice machine

- Produces 55 lbs of top hat ice in 24 hours
- 22 lbs. of built-in ice storage capacity
- Front in, front out airflow
- Easily disassembled water circuit for easy cleaning
- Fewer moving parts for longer life

ELECTRICAL	Input Voltage 115V, 60Hz, 4A Cord Length 6 feet
REFRIGERATION	<b>Ambient Temperature</b> 45 °F to 100 °F <b>Refrigerant</b> R-134a
OVERALL	<b>Width - in.</b> 14.88"
DIMENSIONS	Height - in. (mm) 33.50"
	<b>Depth - in.</b> 24.35"
ситоит	Width 15.05 inch
DIMENSIONS	Height 34.00 inch
	Depth 26 inch



# **OUTDOOR HEATING AND VENTILATION**

#### **Gas Heater**

48 inch gas heater

Extend your outdoor entertaining into the cool late evening – or even year-round – with our patented radiant gas heater powered by infrared technology. The wireless remote control allows you to adjust heat settings with ease. Enjoy exceptional heat coverage over a wide area and let the party last.

- Available in 48 inch length
- Two heat levels: low setting at 25,000 BTU and high at 37,000 BTU
- Wireless remote control (No wiring required)
- Spark ignition with 100% safety pilot
- Includes mounting brackets and gas hose
- AC Power adapter available



Available in 39 or 61 inch

Our energy-efficient electric radiant heater maintains a warm, comfortable atmosphere on cool nights. Designed for installation at lower heights (6-8 feet), this heater maximizes heat where you need it most. We make the parabolic reflector of a special corrosive resistant alloy, an essential feature for humid climates or windy areas.

- Available in 39 or 61 inch sizes
- Energy efficient: 90% of input energy is converted directly to radiant heat
- Swivel mounting brackets allow 6" of clearance behind heater
- UL-approved
- For Indoor or Outdoor use
- Incremental control included
- Volts: 240, Watts: 2500, Amps: 10.4



Available in 36", 48", 60", blower motor sold separately

Safely remove excess smoke, odors, and grease to protect your outdoor kitchen area and guests. Our high-performance ventilation hood draws heat, steam, and grease away from your cooking area. Seamless, sophisticated design with our signature polished geometrical accents complements our grills and accessories. Available in 36 inch, 48 inch and 60 inch sizes.

- Easy to remove, dishwasher safe stainless steel baffle filters
- 3-speed ventilator control
- 2 halogen lamps with dual settings
- Seamless welded construction with high-polished accents
- Internal blower motor (model TEVI-120I) sold separately







